INTRODUCING Crowdertrack's Catch'N'CloseTM Systems



Prevents bouncing and slamming of Crowdertrack's sliding doors • Can be installed on both opening and closing ends of doors as narrow as 18" wide • For doors up to 300lbs • Cycle tested up to 50,000 times





Closes safely and silently

Crowdertrack's revolutionary technology allows sliding doors to close and stay closed -- safely, securely and silently, all with the introduction of the Catch'N'Close™ closing system --

Bouncing and slamming is no longer an issue for Crowdertrack's sliding doors as the Catch'N'Close technology allows for smooth and controlled opening and closing of the door. The door will automatically slow and shut itself for the final few inches as the door travels to the open/closed position. No more jamming fingers or slamming doors.

"Safety is a top concern at Crowder. The Catch'N'Close closing system allows the door to safely and securely close," said Jeremy Crowder, Vice President K.N. Crowder.

THE BENEFITS:

Silent close

If noise reduction and privacy is a priority, the Catch'N'Close closing system is ideal. Long-term care facilities, hotels, hospitals, offices, conference rooms, bedrooms and bathrooms are just a few spaces that can benefit from this new technology.

Safety

The Catch'N'Close closing system eliminates accidental closure of the door on users' fingers. Residential and commercial facilities who are catering to small children, the elderly, or individuals who require additional care are perfect candidates for the system.

Ease of use

The Catch'N'Close closing system is extremely user friendly as the door gently glides into the open/closed position without user assistance. The user is no longer responsible for ensuring that the door is either in the fully open or closed position as the Catch'N'Close mechanism does it for them.

The Technology

K.N. Crowder is the first to use the gas spring technology to create a top of the line door closing system. The closing system can be installed on both the opening and closing ends of doors up to 300 lbs. or as narrow as 18 inches wide. It has been cycle tested for up to 50,000 cycles without fail.

The Catch'N'Close closing system has the unique ability to safeguard the door and hardware from wear and tear. The system eliminates slamming; protecting the user, the door and the door frame.

Installation

The installation is easy as the Catch'N'Close closing system is hidden inside the Crowdertrack and requires no additional installation efforts. The product can be used on top/side mounted doors, pocket doors, single and bi-parting doors and some barn door applications. In the event there is any issue, or customers want to replace the closing device with a new one, there is no need to take apart the door or wall as the new closing system can easily be accessed or installed/removed from underneath the track.

"Our customers have always wanted quality, highly functional products that look great! The Catch'N'Close closing system fits nicely into our collection of quality sliding door hardware", said Jeremy Crowder, Vice President K.N. Crowder.






K.N. Crowder Mfg. Inc. 1220 Burloak Drive Burlington, Ontario, Canada L7L 6B3

K.N. Crowder Inc. 210 Eighth Street South Lewiston, New York 14092

MEDIUM TO HEAVY-DUTY TOP MOUNT SYSTEMS

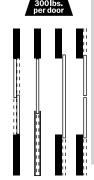


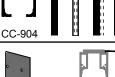
CC-810 Zero Clearance Hanger

with CC-904 Top Mount Track

For Single or Bi-Parting, By-Passing, Pocket or Wall Mounted Doors. Using the popular design from the standard C-810 Zero Clearance Hangers, our well-known precision ball bearing nylon tire wheels, and adding Catch'N'Close technology, results in the ultimate sliding door system! The CC-810 Hanger allows for a minimal clearance of 3/16" [4.8mm] between the door and underside of track which also reduces light and sound entry. Using the new CC-904 Track, combined with the CC-940 Fascia can result in significant savings by eliminating the need for constructing a bulkhead to hide the track & hardware.

- CC-810 Hanger Load Capacity 300 lbs. (two Hangers)
- Use with Extruded Aluminum CC-904 Track, 6061T6 Alloy
- Use with CC-2 Catch'N'Close closing device for up to 200lbs. doors
- Use with CC-3 Catch'N'Close closing device for up to 300lbs. doors





CC-?-810 X (track size)" 1DR KIT COMPLETE

Complete Kits available for 24" [610 mm] to 72" [1829 mm] wide doors.



1 - CC-904 Top Mount Track X Length (2 x Door Width) (Example: 36" [914mm] Door = 72" [1829mm] Track)



- CC-810 Zero Clearance Catch'N'Close Hangers (Complete with screws & adjustment tools)



2 - CC-101HD Catch'N'Close In-track Stops (Complete with set screws for friction fit)



2 - CC-2 or CC-3 Catch'N'Close closing device (Complete with screws. See above for weight capacity)



1 - C-914 Guide Channel X Length (equal to Door Width) (Example: 36" [914mm] Door = 36" [914mm] Guide Channel)

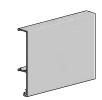


1 - C-913 Floor Guide (Complete with screws)

OPTIONAL PRODUCTS



CC-941 End Cap only (For use with CC-904 Track only)



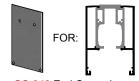
CC-940 Snap-On Fascia



For Door Locks & Pulls, see pages 72-75 in the K.N. Crowder Sliding Door Track & Hardware Catalogue



CC-942 End Cap only (For use with CC-904 Track & one (1) CC-940 Fascia combination only)

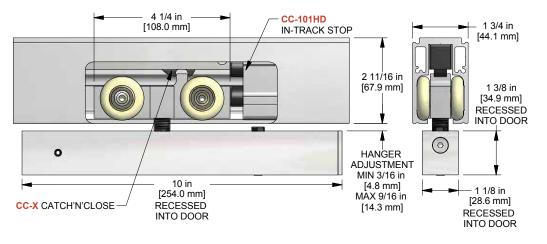


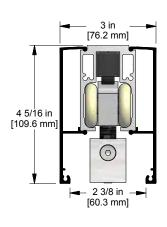
CC-943 End Cap only (For use with CC-904 Track & two (2) CC-940 Fascia combination only)



C-102HD Floor Stop


CC-810 HANGER WITH CC-904 TRACK DETAIL





[Optional CC-940 Snap-On Fascia illustrated as solid black profile. Can be used on both sides of the track or one side only]

MEDIUM TO HEAVY-DUTY TOP MOUNT SYSTEMS

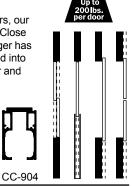


CC-993 Easy Connect Hangerwith CC-904 Top Mount Track

For Single or Bi-Parting Wall Mounted Doors.

Using the popular design from the standard C-993 Easy Connect Hangers, our well-known precision ball bearing nylon tire wheels, and adding Catch'N'Close technology, results in the ultimate sliding door system! The CC-993 Hanger has a quick disconnect stud which allows hanger body and stud to be inserted into the track while mounting. The top plate is mounted to the top of the door and accepts the guick disconnect stud, therefore reducing installation time. Using the new CC-904 Track, combined with the CC-940 Fascia can result in significant savings by eliminating the need for constructing a bulkhead to hide the track & hardware.

- CC-993 Hanger Load Capacity 200 lbs. (two Hangers)
- Use with Extruded Aluminum CC-904 Track, 6061T6 Alloy
- Use with CC-2 Catch'N'Close closing device for up to 200lbs. doors



CC-2-993 X (track size)" 1DR KIT COMPLETE

Complete Kits available for 24" [610 mm] to 72" [1829 mm] wide doors.



1 - CC-904 Top Mount Track X Length (2 x Door Width) (Example: 36" [914mm] Door = 72" [1829mm] Track)



2 - CC-993 Easy Connect Catch'N'Close Hangers (Complete with screws & adjustment rod)



2 - CC-101HD Catch'N'Close In-track Stops (Complete with set screws for friction fit)



2 - CC-2 Catch'N'Close closing device (Complete with screws)



1 - C-914 Guide Channel X Length (equal to Door Width) (Example: 36" [914mm] Door = 36" [914mm] Guide Channel)

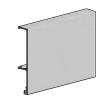


1 - C-913 Floor Guide (Complete with screws)

OPTIONAL PRODUCTS



CC-941 End Cap only (For use with CC-904 Track only)



CC-940 Snap-On Fascia



For Door Locks & Pulls, see pages 72-75 in the K.N. Crowder Sliding Door Track & Hardware Catalogue



CC-942 End Cap only (For use with CC-904 Track & one (1) CC-940 Fascia combination only)

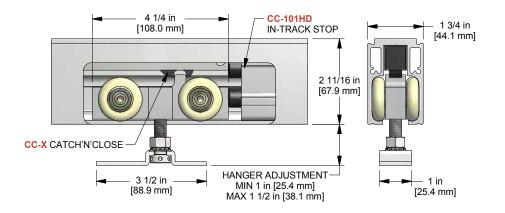


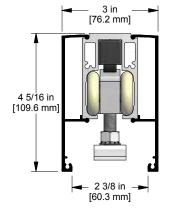
CC-943 End Cap only (For use with CC-904 Track & two (2) CC-940 Fascia combination only)



C-102HD Floor Stop


-993 HANGER WITH CC-904 TRACK DETAIL





[Optional CC-940 Snap-On Fascia illustrated as solid black profile. Can be used on both sides of the track or one side only]

MEDIUM TO HEAVY-DUTY BRACKET MOUNT SYSTEMS



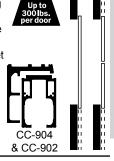
CC-810 Zero Clearance Hanger

with CC-902 Side Mount Bracket & CC-904 Top Mount Track

For Single or Bi-Parting Wall Mounted Doors.

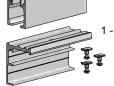
Using the popular design from the standard C-810 Zero Clearance Hangers, our well-known precision ball bearing nylon tire wheels, and adding Catch'N'Close technology, results in the ultimate sliding door system! The CC-810 Hanger allows for a minimal clearance of 3/16" [4.8mm] between the door and underside of track which also reduces light and sound entry. Using the new CC-904 Track, combined with the CC-902 Side Mount Bracket & CC-902 Fascia can result in significant savings by eliminating the need for constructing a bulkhead to hide the track & hardware.

- CC-810 Hanger Load Capacity 300 lbs. (two Hangers)
- Use with Extruded Aluminum CC-904 Track, 6061T6 Alloy Use with Extruded Aluminum CC-902 Bracket, 6061T6 Allov
- Use with CC-2 Catch'N'Close closing device for up to 200lbs. doors
- Use with CC-3 Catch'N'Close closing device for up to 300lbs. doors

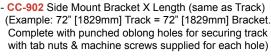


CCB-?-810 X (track size)" 1DR KIT COMPLETE

Complete Kits available for 24" [610 mm] to 72" [1829 mm] wide doors.



1 - CC-904 Top Mount Track X Length (2 x Door Width) (Example: 36" [914mm] Door = 72" [1829mm] Track)



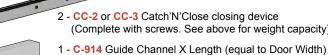


2 - CC-921 End Caps (Complete with screws)

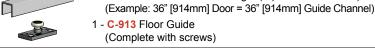
> 2 - CC-810 Zero Clearance Catch'N'Close Hangers (Complete with screws & adjustment tools)



2 - CC-101HD Catch'N'Close In-track Stops (Complete with set screws for friction fit)



2 - CC-2 or CC-3 Catch'N'Close closing device (Complete with screws. See above for weight capacity)



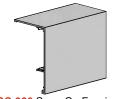
OPTIONAL PRODUCTS



CC-921 End Cap only (For use with CC-904 Track & CC-902 Bracket combination only)



CSM-913-108 or CSM-913-2HD Side Mount Guides



CC-920 Snap-On Fascia



CC-922 End Cap only (For use with CC-904 Track, CC-902 Bracket & CC-920 Fascia combination only)

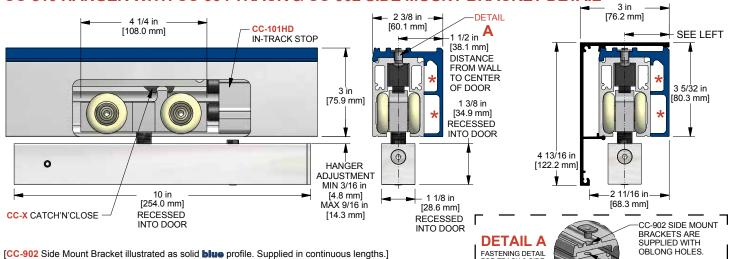


C-102HD Floor Stop



For Door Locks & Pulls, see pages 72-75 in the K.N. Crowder Sliding Door Track & Hardware Catalogue

CC-810 HANGER WITH CC-904 TRACK & CC-902 SIDE MOUNT BRACKET DETAIL



[Optional CC-920 Snap-On Fascia illustrated as solid black profile]

[★Indicates mounting locations to the wall support on CC-902 Side Mount Bracket]

A PRODUCT OF K.N. CROWDER MFG. INC.

FOR TRACK & SIDE MOUNT BRACKET.

TRACK BY INSTALLER

MEDIUM TO HEAVY-DUTY BRACKET MOUNT SYSTEMS

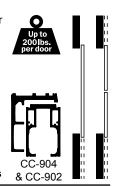


CC-993 Easy Connect Hanger with CC-902 Side Mount Bracket & CC-904 Top Mount Track

For Single or Bi-Parting Wall Mounted Doors.

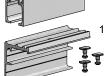
Using the popular design from the standard C-993 Easy Connect Hangers, our well-known precision ball bearing nylon tire wheels, and adding Catch'N'Close technology, results in the ultimate sliding door system! The CC-993 Hanger has a quick disconnect stud which allows hanger body and stud to be inserted into the track while mounting. The top plate is mounted to the top of the door and accepts the guick disconnect stud, therefore reducing installation time. Using the new CC-904 Track, combined with the CC-902 Side Mount Bracket & CC-902 Fascia can result in significant savings by eliminating the need for constructing a bulkhead to hide the track & hardware.

- CC-993 Hanger Load Capacity 200 lbs. (two Hangers)
- Use with Extruded Aluminum CC-904 Track, 6061T6 Alloy
- Use with Extruded Aluminum CC-902 Bracket, 6061T6 Alloy
- Use with CC-2 Catch'N'Close closing device for up to 200lbs. doors

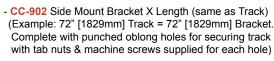


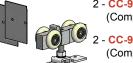
CCB-2-993 X (track size)" 1DR KIT COMPLETE

Complete Kits available for 24" [610 mm] to 72" [1829 mm] wide doors.



1 - CC-904 Top Mount Track X Length (2 x Door Width) (Example: 36" [914mm] Door = 72" [1829mm] Track)

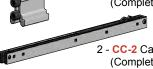




2 - CC-921 End Caps (Complete with screws)

- CC-993 Easy Connect Catch'N'Close Hangers (Complete with screws & adjustment tools)

2 - CC-101HD Catch'N'Close In-track Stops (Complete with set screws for friction fit)



2 - CC-2 Catch'N'Close closing device (Complete with screws)



1 - C-914 Guide Channel X Length (equal to Door Width) (Example: 36" [914mm] Door = 36" [914mm] Guide Channel)

1 - C-913 Floor Guide (Complete with screws)

OPTIONAL PRODUCTS



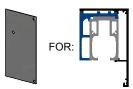
CC-921 End Cap only (For use with CC-904 Track & CC-902 Bracket combination only)




CSM-913-108 or CSM-913-2HD Side Mount Guides



CC-920 Snap-On Fascia



CC-922 End Cap only (For use with CC-904 Track, CC-902 Bracket & CC-920 Fascia combination only)

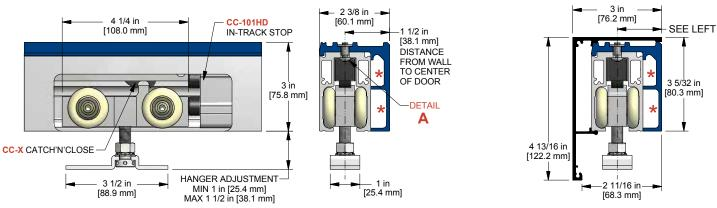


C-102HD Floor Stop

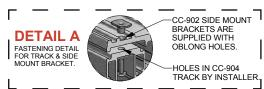


For Door Locks & Pulls, see pages 72-75 in the K.N. Crowder Sliding Door Track & Hardware Catalogue


CC-993 HANGER WITH CC-904 TRACK & CC-902 SIDE MOUNT BRACKET DETAIL



[CC-902 Side Mount Bracket illustrated as solid blue profile. Supplied in continuous lengths.] [*Indicates mounting locations to the wall support on CC-902 Side Mount Bracket] [Optional CC-920 Snap-On Fascia illustrated as solid black profile]



MEDIUM TO HEAVY-DUTY SIDE MOUNT SYSTEMS



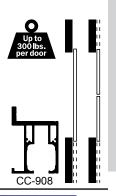
CC-810 Zero Clearance Hanger

with CC-908 Side Mount Track

For Single or Bi-Parting Wall Mounted Doors.

Using the popular design from the standard C-810 Zero Clearance Hangers, our well-known precision ball bearing nylon tire wheels, and adding Catch'N'Close technology, results in the ultimate sliding door system! The CC-810 Hanger allows for a minimal clearance of 3/16" [4.8mm] between the door and underside of track which also reduces light and sound entry. Using the new CC-908 Track combined with the CC-980 Fascia can result in significant savings by eliminating the need for constructing a bulkhead to hide the track & hardware.

- CC-810 Hanger Load Capacity 300 lbs. (two Hangers)
- Use with Extruded Aluminum CC-908 Track, 6061T6 Alloy
- Use with CC-2 Catch'N'Close closing device for up to 200lbs. doors
- Use with CC-3 Catch'N'Close closing device for up to 300lbs. doors

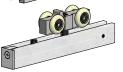


CCS-?-810 X (track size)" 1DR KIT COMPLETE

Complete Kits available for 24" [610 mm] to 72" [1829 mm] wide doors.



1 - CC-908 Side Mount Track X Length (2 x Door Width) (Example: 36" [914mm] Door = 72" [1829mm] Track)



- CC-810 Zero Clearance Catch'N'Close Hangers (Complete with screws & adjustment tools)



2 - CC-101HD Catch'N'Close In-track Stops (Complete with set screws for friction fit)



2 - CC-2 or CC-3 Catch'N'Close closing device (Complete with screws. See above for weight capacity)

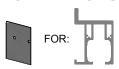


1 - C-914 Guide Channel X Length (equal to Door Width) (Example: 36" [914mm] Door = 36" [914mm] Guide Channel)



1 - C-913 Floor Guide (Complete with screws)

OPTIONAL PRODUCTS



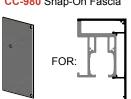
CC-981 End Cap only (For use with CC-908 Track only)



CSM-913-108 or CSM-913-2HD Side Mount Guides



CC-980 Snap-On Fascia



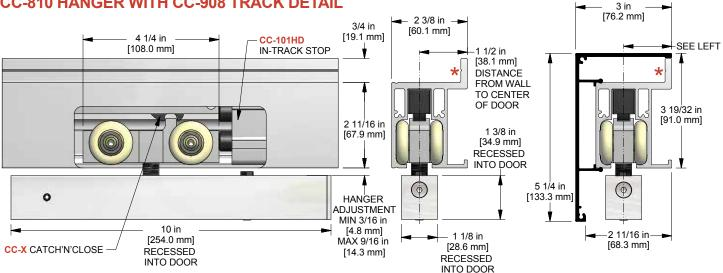
CC-982 End Cap only (For use with CC-908 Track & CC-980 Fascia combination only)





For Door Locks & Pulls, see pages 72-75 in the K.N. Crowder Sliding Door Track & Hardware Catalogue

CC-810 HANGER WITH CC-908 TRACK DETAIL



[*Indicates mounting flange on CC-908 Track] [Optional CC-980 Snap-On Fascia illustrated as solid black profile]

MEDIUM TO HEAVY-DUTY SIDE MOUNT SYSTEMS



CC-993 Easy Connect Hangerwith CC-908 Side Mount Track

For Single or Bi-Parting Wall Mounted Doors.

Using the popular design from the standard C-993 Easy Connect Hangers, our well-known precision ball bearing nylon tire wheels, and adding Catch'N'Close technology, results in the ultimate sliding door system! The CC-993 Hanger has a quick disconnect stud which allows hanger body and stud to be inserted into the track while mounting. The top plate is mounted to the top of the door and accepts the guick disconnect stud, therefore reducing installation time. Using the new CC-908 Track, combined with the CC-980 Fascia can result in significant savings by eliminating the need for constructing a bulkhead to hide the track & hardware.

- CC-993 Hanger Load Capacity 200 lbs. (two Hangers)
- Use with Extruded Aluminum CC-908 Track, 6061T6 Alloy
- Use with CC-2 Catch'N'Close closing device for up to 200lbs. doors



CCS-2-993 X (track size)" 1DR KIT COMPLETE

Complete Kits available for 24" [610 mm] to 72" [1829 mm] wide doors.



1 - CC-908 Side Mount Track X Length (2 x Door Width) (Example: 36" [914mm] Door = 72" [1829mm] Track)



2 - CC-993 Easy Connect Catch'N'Close Hangers (Complete with screws & adjustment rod)



2 - CC-101HD Catch'N'Close In-track Stops (Complete with set screws for friction fit)



2 - CC-2 Catch'N'Close closing device (Complete with screws)



1 - C-914 Guide Channel X Length (egual to Door Width) (Example: 36" [914mm] Door = 36" [914mm] Guide Channel)



1 - C-913 Floor Guide (Complete with screws)

OPTIONAL PRODUCTS



CC-981 End Cap only (For use with CC-908 Track only)




CC-980 Snap-On Fascia



(For use with CC-908 Track & CC-980 Fascia combination only)



CSM-913-108 or CSM-913-2HD Side Mount Guides

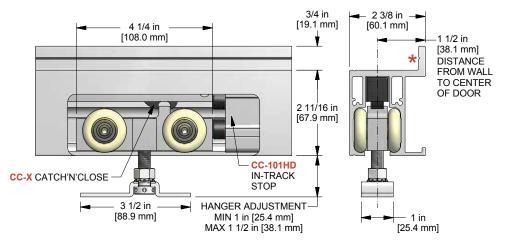


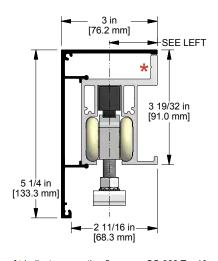
C-102HD Floor Stop



For Door Locks & Pulls, see pages 72-75 in the K.N. Crowder Sliding Door Track & Hardware Catalogue

-993 HANGER WITH CC-908 TRACK DETAIL





[*Indicates mounting flange on CC-908 Track] [Optional CC-980 Snap-On Fascia illustrated as solid black profile]