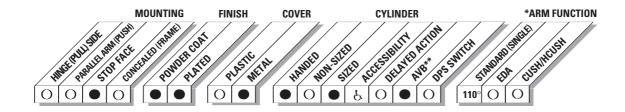


- Standard 4210T series closer shipped with standard arm, security track (non hold-open), metal security cover, and TORX Machine Screw pack. See 4210T Series page 13 for options.
- Sized cylinders for interior doors to 4'0".
- Closer mounts on push side of the door, track mounts to frame stop. Specify right or left swinging door.
- ► 4211T cylinder meets ADA requirements. See 4210T Series page 14.
- Standard or optional custom powder coat finish.
- Optional SRI primer for installations in corrosive conditions.
- The 4210T Series is UL listed for self-closing doors.
- Tested and certified under ANSI Standard A156.4, grade one.





- Closer available with less than 5.0 lbs. opening force on 36" door.
- Not available
- \*Maximum opening with standard template. \*\* Advanced Variable Backcheck



LCN CLOSERS 121 W. RAILROAD AVE. P 0 B0X 100 PRINCETON, IL, USA 61356-0100

PHONE 800-526-2400 FAX 800-248-1460 www.lcn.ingersollrand.com 3/10

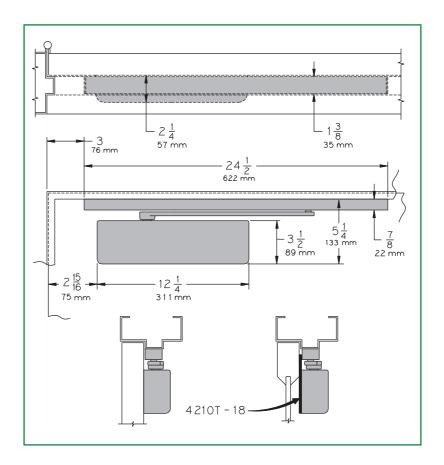
LCN 4210T SERIES

The 4210T SMOOTHEE® Series is a heavy duty, high security track closer with special components to minimize tampering and vandalism. Forged steel arms and heavy gauge metal security covers are designed for correctional, vandal prone, institutional and other high traffic interior applications. The closer has passed 10,000,000 cycles in independent testing. A choice of finishes and cylinder functions meet correctional and vandal resistant requirements.

# LCN 4210T SERIES

## STOP FACE (PUSH SIDE) MOUNTING

**MAXIMUM OPENING** Templating allows 110°.



- ▶ Butt Hinges should not exceed 5" (127 mm) in width.
- ► Auxiliary Stop is recommended where the door cannot swing 110°.
- Clearance is 2 1/4" (57 mm) from door.
- Top Rail less than 5 1/4" (133 mm) measured from stop, requires PLATE 4210T-18. Plate requires 2 1/4" (57mm) minimum measured from the stop.
- ► Stop Width minimum 1 3/8" (35 mm).
- Advanced Variable Backcheck cylinder starts backcheck at approximately 45° instead of the normal 75°. Add suffix "AVB" to selected cylinder (eg. 4213T AVB).

### **Options**

► Advanced Variable Backcheck cylinder.

### **Special Templates**

Customized installation templates or products may be available to solve unusual applications. Contact LCN for assistance.



12

LCN CLOSERS 121 W. RAILROAD AVE. P.O. BOX 100 PRINCETON, IL, USA 61356-0100 PHONE 800-526-2400 FAX 800-248-1460 www.lcn.ingersollrand.com 3/10

# LCN 4210T SERIES

## CYLINDERS

### **CYLINDER**, 4210T-3071

Standard, handed cast iron cylinder assembly. For various applications see "Table of Sizes" on 4210T Series page 14.

## **COVER**

## SECURITY COVER, 4210T-72MC

Handed, heavy gauge metal security cover. Four point TORX mounting for extra security. Closer adjustments not accessible with cover installed.

## ARM

TRACK

**SECURITY TRACK, 4210T-3038** Non-handed, high security track.

opening or closing motion. Requires track roller, 4210T-3034.

## STANDARD SECURITY ARM, 4210T-3077T

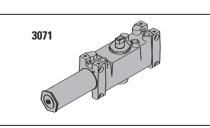
Handed arm closer features solid forged steel, large cross section arm.

Special threaded attachment of track roller for extra security. Double slab arm/pinion attachment for maximum strength. Can only be used with high security track roller, 4210T-3034. Roller is included with arm when 4210T-3077T is ordered separately.

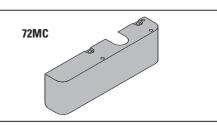
Designed to eject foreign objects placed in track during either

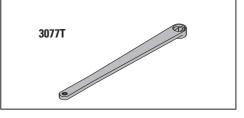
Low friction track roller threads into 4210T-3077 arm for extra

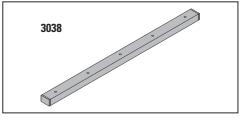
Can not be removed without disconnecting arm from closer.

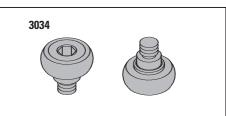


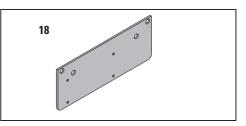
**CCESSORIES** 











## **INSTALLATION ACCESSORIES**

**SECURITY TRACK ROLLER, 4210T-3034** 

### PLATE, 4210T-18

strength and security.

Required where top rail, when measured from the stop, is less than 5 1/4'' (133 mm).

Plate requires 2 1/4" (57 mm) minimum top rail measured from the stop.



13

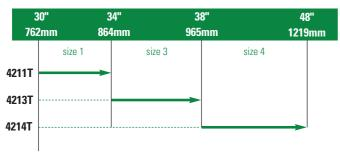
LCN CLOSERS 121 W. RAILROAD AVE. P.O. BOX 100 PRINCETON, IL, USA 61356-0100 PHONE 800-526-2400 FAX 800-248-1460 www.lcn.ingersollrand.com 3/10

# LCN 4210T SERIES

TABLE OF SIZES Select closer based on width of door. 4210T series cylinders available in size 1, 3 or 4. Closing power of all 4210T Series closers may be increased 15%.

Indicates recommended range of door width for closer size. Note: Minimum door width 30" (762mm).

### **INTERIOR DOOR WIDTH**



Minimum Door Width

## **REDUCED OPENING FORCE 4210T CLOSERS**

**CAUTION !** Any manual door closer, including those certified by BHMA to conform to ANSI Standard A156.4, that is selected, installed and adjusted based on ADA or other reduced opening force requirements may not provide sufficient power to reliably close and latch a door.

Refer to POWER OPERATORS section for information on systems that meet reduced opening force requirements without effecting closing power.

E	DOOR WIDTH	36"	42"	48"
	8.5* lbs.	4213T	4213T	4213T
	5.0* lbs.	4211T	4211T	4211T

\* Maximum opening force

## **HOW-TO-ORDER 4210T SERIES CLOSERS**

### **1. SELECT CYLINDER SIZE**

- □ 4211T (ADA)
- □ 4213T
- □ 4214T

### 2. SPECIFY HAND

- 🗆 RH
- 🗆 LH

### **3. SELECT FINISH**

□ Standard Powder Coat \_ Aluminum, Dark Bronze, Statuary, Light Bronze, Black, Brass.

#### Closer will be shipped with:

- SECURITY COVER,
- STANDARD SECURITY ARM,
- SECURITY TRACK ROLLER, SECURITY TRACK,
- TORX MACHINE SCREW PACK, unless options listed below are selected.

## **CLOSER OPTIONS**

### **CYLINDER**

- □ Advanced Variable Backcheck (AVB)
- FINISH
- Custom Powder Coat (RAL)
- Plated Finish, US \_\_\_\_\_
- □ SRI primer

#### **SCREW PACK**

□ TB\* and TORX Machine Screw (TBTRX)

\* Specify door thickness if other than 1 3/4".

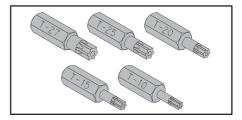
**INSTALLATION ACCESSORIES** 

□ PLATE, 4210T-18

### SPECIAL TEMPLATE

□ ST-\_\_\_\_

NOTE: Installation of this closer requires T-27 and T-25 driver bits for TORX machine screws with a security pin.Sold separately.



LCN CLOSERS 121 W. RAILROAD AVE. P.O. BOX 100 PRINCETON, IL, USA 61356-0100

PHONE 800-526-2400 FAX 800-248-1460 www.lcn.ingersollrand.com 3/10



