# TECHNICAL DATA





1220 E WATSON CENTER RD CARSON, CA 90745-4206

(310) 835-7500 · FAX (310) 835-0448 e-mail: door@anemostat.com · website: www.anemostat.com **UNDERWRITERS** 

**FIRE** RATINGS

**British Standard** 

FGS-75-CS

**CUSTOM SHAPES** METAL VISION FRAMES

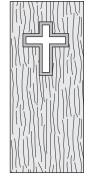
> WARNOCK **HERSEY**

**LABORATORIES** B.S.-476.22

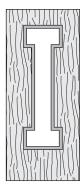
#### **DETAIL DRAWING**

### PLEASE NOTE: Custom Shaped Curved Products are NOT AVAILABLE in FGS-75-CS

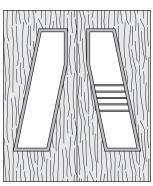
Some examples are shown below, for other designs consult factory. All Below are also available in LoPro-CS, see page 28











**AMERICA** 

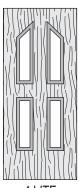
### Recommendation: Do Not make Cutouts in Doors prior to receiving Custom Shaped Vision Frame




DIAMOND

submit desired design.

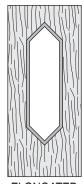
consult factory.



TRAPEZOID TOP



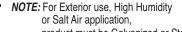
ISOSCELES TRAPEZOID



FI ONGATED **HEXAGON** 

## FIRE RATINGS (w/ U.L. & W.H.I. classification markings) Positive Pressure

- 20 MINUTE:\* Approved listing at 3204 sq.in. (2.067 m<sup>2</sup>) visible lite max. width 36" (914mm), max. height 89" (2261mm).
- 45/60 MINUTE:\* Approved listing at 2772 sq.in. (1.788 m²) visible lite max. width 36" (914mm), max. height 77" (1956mm).
- 90 MINUTE:\* Approved listing at 1296 sq.in. (0.836 m²) visible lite max. width 36" (914mm), max. height 54" (1372mm).
- 3 Hour:\* Approved listing at 100 sq.in. (0.065 m²) visible lite max. width 12" (305mm), max. height 33" (838mm)
  - \* Must be used with FIRELITE Plus or NT and Fire listed glazing tape or another manufacturer's equivalent product. Glazing combination must be used in appropriately tested door assembly.



(self attaching) profile. Specify LoPro-CS.

product must be Galvanized or Stainless Steel.

\* Above designs are manufactured using FGS-75 vision frame.

For other applications or shapes Please consult factory, or

Most products can also be manufactured using LoPro™

For Special Paint, Metal, Glass or Door thickness,

 IMPORTANT: Interpretation of building and fire codes may vary. Consult with the local authority having jurisdiction in your area, to determine appropriate standards.

Timber Doors - 30 min. and 1 hour. British Standard Steel Doors - 2 hours (4 hours actual).

PLEASE NOTE: On visible lite sizes larger than 1296 sq. in. (0.836 m<sup>2</sup>) on 20/45 min. and 100 sq. in. (0.065 m<sup>2</sup>) on 60/90/180 min., please consult with your Door / Frame Manufacturer's procedures, for their maximum glass size tested.

Job Name & Location	Submitted by