# C-103-4 HANGER FOR C-104 OR C-108 TRACK



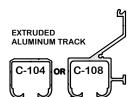


5/16"-18 X 2-1/2" **HEX BOLT** (2 PER HANGER)

5/16" HEX NUT (2 PER HANGER)

5/16" PLAIN WASHER (4 PER HANGER)

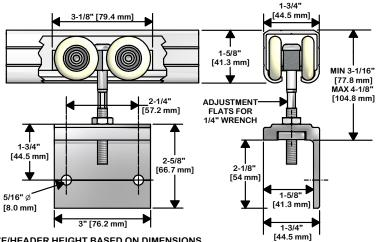
#10 X 1-1/2" SCREWS (2 PER HANGER)



## SPECIFICATIONS:

-LOAD CAPACITY: 200 LBS PER DOOR.

- -DESIGNED FOR TOP AND FACE MOUNTING ON 1-3/4" DOORS.
- -HEAVY-DUTY PRECISION BALL BEARING WHEELS WITH NYLON TIRE.
- -PROVIDES A SECURE **GRIP FOR HEAVY** LOADS.
- -FOR BY-PASSING. **BI-PARTING, POCKET.** AND SURFACE MOUNT/BARN STYLE APPLICATIONS.



#### STEP 1

DETERMINE DOOR SIZE/HEADER HEIGHT BASED ON DIMENSIONS SHOWN IN DETAIL VIEWS AND CLEARANCE REQUIRED BELOW DOOR. STEP 2

A) LOCATE CLEARANCE HOLE FOR HANGER STUD 4-1/2" FROM EACH EDGE OF DOOR AND 3/4" FROM BACK FACE OF DOOR. DRILL WITH 3/8"Ø BIT AT LEAST 1-1/2" DEEP. IF USING KNC CAS-2 DOOR STOP, LOCATE CLEARANCE HOLE 5-1/2" FROM EDGE OF DOOR. B) CENTER TOP/SIDE PLATE OVER HOLE, MARK SCREW HOLE

LOCATIONS AND PRE-DRILL WITH 1/8"Ø BIT AT LEAST 1-1/2" DEEP. C) MARK AND DRILL 21/64"Ø SIDE HOLES THROUGH THE DOOR. STEP 3

PREPARE DOOR FOR INSTALLATION OF OPTIONAL PRODUCTS IF PURCHASED SUCH AS GUIDE CHANNELS, CUP PULLS, DOOR LOCKS, ETC. INDIVIDUAL INSTRUCTIONS ARE PROVIDED WITH THE RESPECTIVE PRODUCT.

### STEP 4

MOUNT HANGER ASSEMBLY ON DOOR AND SECURE TOP WITH #10 X 1-1/2" SCREWS (2), SECURE SIDE WITH 5/16"-18 HEX BOLTS(2), 5/16" PLAIN WASHERS(4), AND 5/16" HEX NUTS(2).

#### STEP 5

PLACE DOOR AND HANGERS INTO C-104 OR C-108 TRACK AND SECURE TO HEADER. IF ACCESS TO ENDS OF TRACK IS RESTRICTED: PLACE HANGERS IN TRACK BEFORE MOUNTING TRACK, RAISE DOOR INTO POSITION AND INSERT BOLTS.

STEP 6 ADJUST DOOR HEIGHT AND PLUMB WITH 1/4" WRENCH ON BOLT. LOCK ADJUSTMENT BY TIGHTENING HEX NUT AGAINST TOP

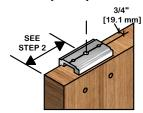
PLATE WITH 1/2" WRENCH.



# K.N. CROWDER MFG. INC.

1220 BURLOAK DRIVE **BURLINGTON, ONTARIO, CANADA, L7L 6B3** TELEPHONE: 905-315-9788 - FAX: 905-315-8090

TOLL FREE FAX: 1-800-567-0123 TOLL FREE FAX: 1-800-567-0123





TELEPHONE: 1-716-754-8247

WEBSITE: www.kncrowder.com --- E-MAIL: customerservice@kncrowder.com