DESIGNER ARCH FIBERGLASS DOORS



Nan Ya was founded in 1995 and has carved out a global presence in the fiberglass industry. With worldwide sales offices in the USA, Europe, Japan and China, Nan Ya is at the forefront of fiberglass door slab design and production. They continue to grow by keeping in mind three core values of innovation, substance and harmony.

INNOVATION SUBSTANCE HARMONY



S E C U R I T Y S T R E N G H B E A U T Y

National distribution in Canada is provided by Madero Distribution, with distribution centers in Calgary (Alberta), Saskatoon (Saskatchewan), Winnipeg (Manitoba) and Richersons Enterprises located in Langley (British Columbia) and Richmond Hill (Ontario).

Nan Ya combines modern technology with functionality and style. In the past 15 years Nan Ya has revolutionized the door industry with water resistant technology, composite door frame components and the development of the highest quality fiberglass door available today.

T A B L E O F C O N T E N T S

Fiberglass Door Features _	4-7
Designer Arch	
White	10-11
Teak	14-15
Oak	
Rustic Mahogany	24-25
Craftsman	
White	16
Fir	_26-27
Flush Glazed	
White	12-13
Oak	22-23
Trimmable	28-29
Frame Options	
Fire Rated Frames	32-33
What is Fiberglass?	34-35
Door Size Availability	36-39
Nan Ya Info	40-41



Fiberglass Reinforced Door Skins

- Made of high compression-molded fiberglass to provide superior protection and durability
- Fiberglass skins won't dent or delaminate like steel
- · Surfaces are easy to stain or paint, and easy to clean
- Available in the following woodgrain and smooth options:







Rustic Mahogany*

True White Oak (non-stocking)





* Shown with stain

Internal Wood Lock Block

- Full length wood and steel reinforcing to prevent thermal and moisture bow
- Accepts a full range of door locks and hardware including Multi-point



Deep Panel Embossing

• Deep embossed panels create beautiful shadow lines and the look of a real wood door

Warranty

- 25 year limited warranty
- Painting and staining not required for warranty

Waterproof Composite Top & Bottom Rails

- No exposed wood. Will not absorb moisture and will not rot
- New renovation series allows up to 3" to be cut off bottom

Waterproof Composite Stiles

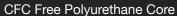
- Easy to machine
- Stronger screw holding capability
- Better performance than wood stiles - will not delaminate, warp, rot or splinter
- Sealed edges and corners
- No exposed wood







Composite Stile LVL Reinforcing Steel Reinforcing



- Environmentally friendly 100% CFC free
- Rigid core to provide dimensional stability
- 6x more energy efficient than wood doors

Deeper Embossing Panel

Pre-pigmented smooth white skin requires no painting and will not yellow

Composite Rail









Rustic Mahogany




Smooth Skin



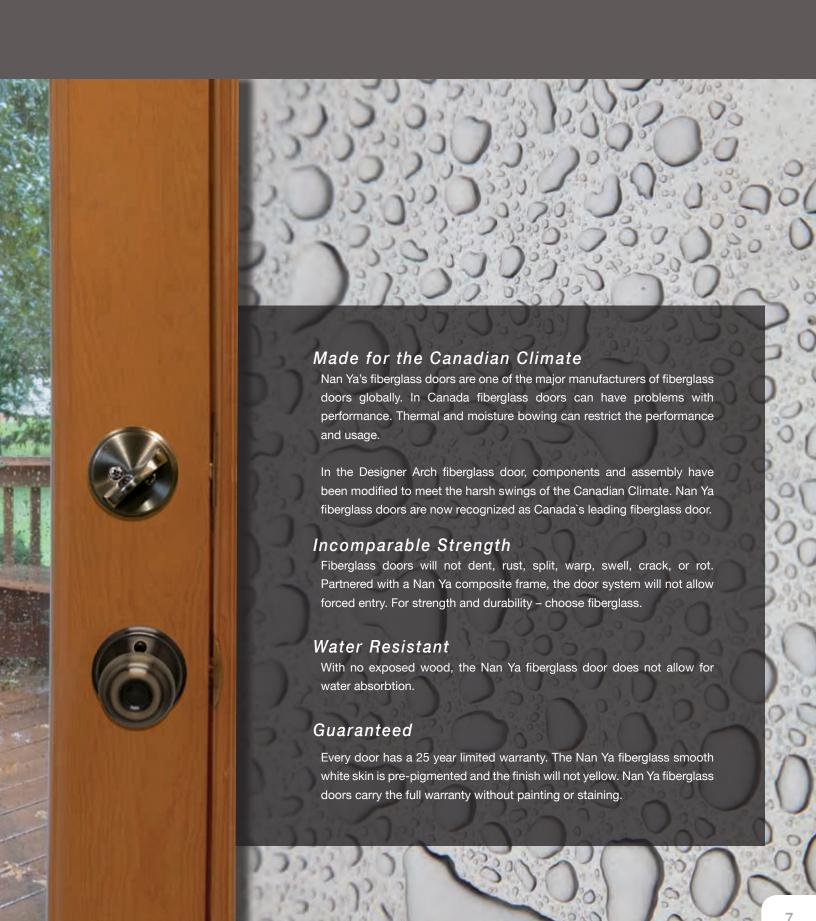
True White Oak (non-stocking)



GUARANTEED WATER RESISTANT



FIBERGLASS DOORS







E V E R Y S E T T I N G

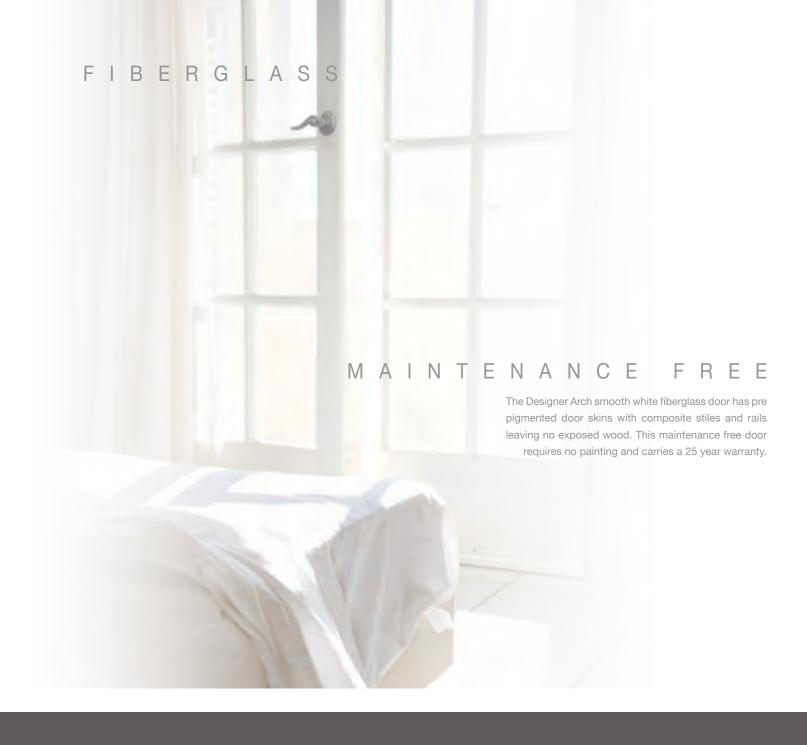




S M O O T H W H I T E



















Regular Glass Insert



Flush Glazed Glass Insert

Flush Glazed or Open and Beaded refers to how a piece of glass is set into a door slab. A Flush Glazed finish creates a clean, uninterrupted look. The bead is premoulded and blends with the door slab surface for a smooth seamless line. The Flush Glazing keeps the glass unit water and weather resistant for years to come. A removable stop allows the glass to be easily installed or replaced if needed.

T E A K W O O D G R A I N



TEAK SERIES

Long praised for its natural beauty and endurance to the elements, teak has become one of the most valued wood species on the planet. This modern fiberglass teak design is perfect for contemporary or traditional design.

As teak is typically left unfinished, this fiberglass slab will look best in a natural or light coloured stain. When ordered, these slabs arrive as a light almond colour to accept the paint or gel stain.



TEXTURED FIBERGLASS





CRAFTSMAN OPTIONS

All Craftsman doors include a custom factory glazed glass insert. An optional four or sixteen block dentil shelf, and a three or six lite SDL kit is also available.

Simulated Divided Lites (SDL)


• Available in a 3 or 6 lite design

Dentil Shelf

• Available in 4 or 16 blocks













O A K W O O D G R A I N



TEXTURED FIBERGLASS























WG21



WG34

SERIES O A K

The strength of fiberglass with the beauty and warmth of wood and the highest standard of performance. Stain or paint these fiberglass doors to achieve your individual look. The above door slabs are shown stained. When ordered, they arrive as a light almond colour to accept the paint or gel stain.

O A K W O O D G R A I N



TEXTURED FIBERGLASS





Flush Glazed or Open and Beaded refers to how a piece of glass is set into a door slab. A Flush Glazed finish creates a clean, uninterrupted look. The bead is premoulded and blends with the door slab surface for a smooth seamless line. The Flush Glazing keeps the glass unit water and weather resistant for years to come. A removable stop allows the glass to be easily installed or replaced if needed. The above door slabs are shown stained. When ordered, they arrive as a light almond colour to accept the paint or gel stain. Please refer to page 39 for glass size chart availability.

MAHOGANY WOODGRAIN



TEXTURED FIBERGLASS











MAHOGANY SERIES

The mahogany woodgrain series emulates the beauty of natural hardwood. Stain or paint the fiberglass doors to achieve an individualized look. The above door slabs are shown stained. When ordered, they arrive as a light almond colour to accept the paint or gel stain.

FIR WOODGRAIN



TEXTURED FIBERGLASS



CRAFTSMAN OPTIONS

All Craftsman doors include a custom factory glazed glass insert. An optional four or sixteen block dentil shelf, and three or six lite SDL kit is also available. These door slabs are shown stained. When ordered, they arrive as a light almond colour to accept the paint or gel stain.







FG-Spring



FG-Brentwood



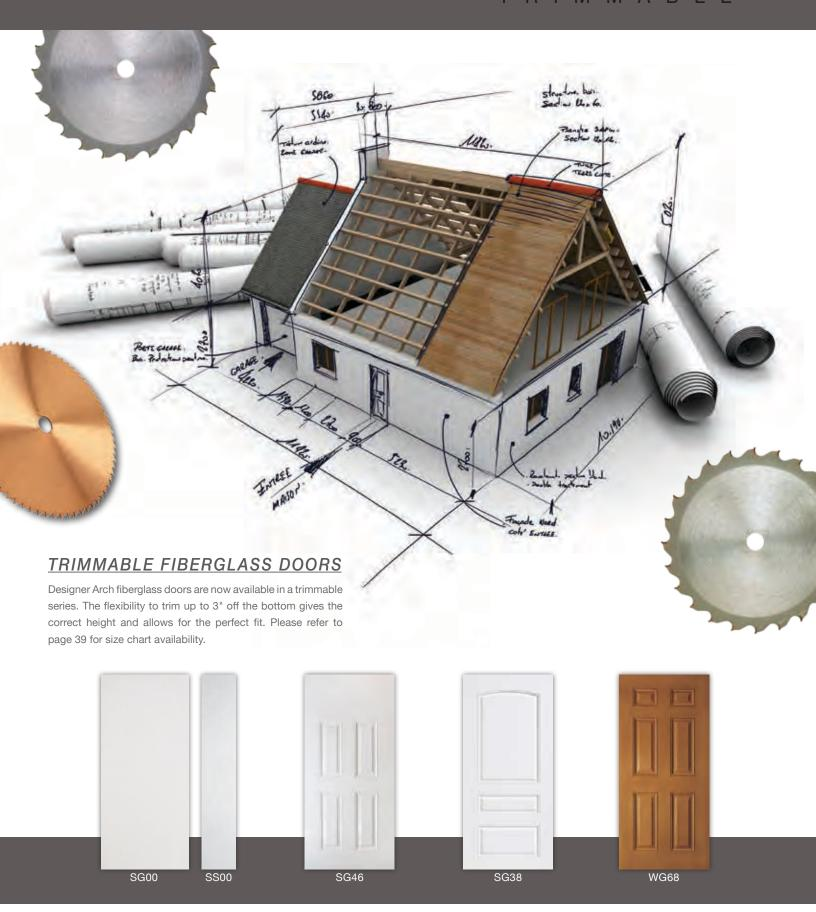
FG-Clear











RENOVATION SERIES








M U L T I F A M I L Y
C O M M E R C I A L
R E S I D E N T I A L





STRENGTH

DURABILITY

SAFETY

COMPATIBILITY

FRAME OPTIONS

COMPOSITE FRAME

Madero's Composite Jamb offers built-in advantages unmatched in the industry. It's maintenance free design means less work for you and a longer life for your entry unit. Composite frames are incredibly strong with superior screw holding power and a tough exterior finish. They eliminate the need for cladding and reduce the possibility of job site damages.



Composite components are very durable and with the elimination of water absorption there is no rotting, molding, swelling or warping—making them virtually maintenance free.

Available in both smooth white and textured grain finishes, the customer is able to paint or stain to match any colour and style.

Nan Ya Fire Rated Doors have a 20 minute Warnock Hersey fire rating which are tested and certified with the composite frame.



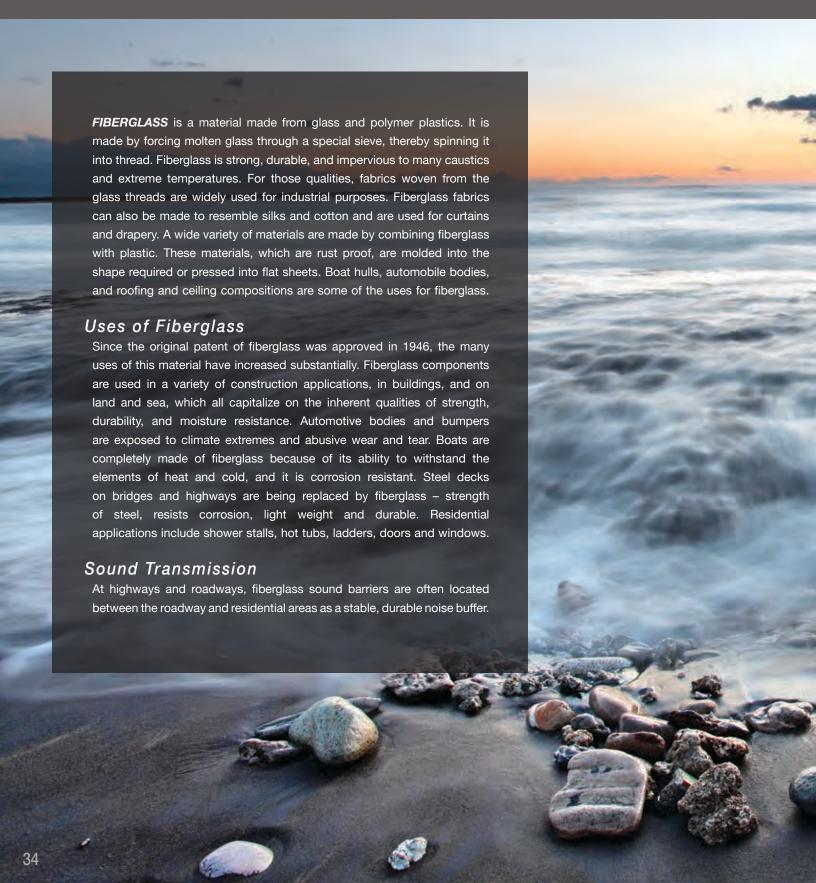
WOOD FRAME

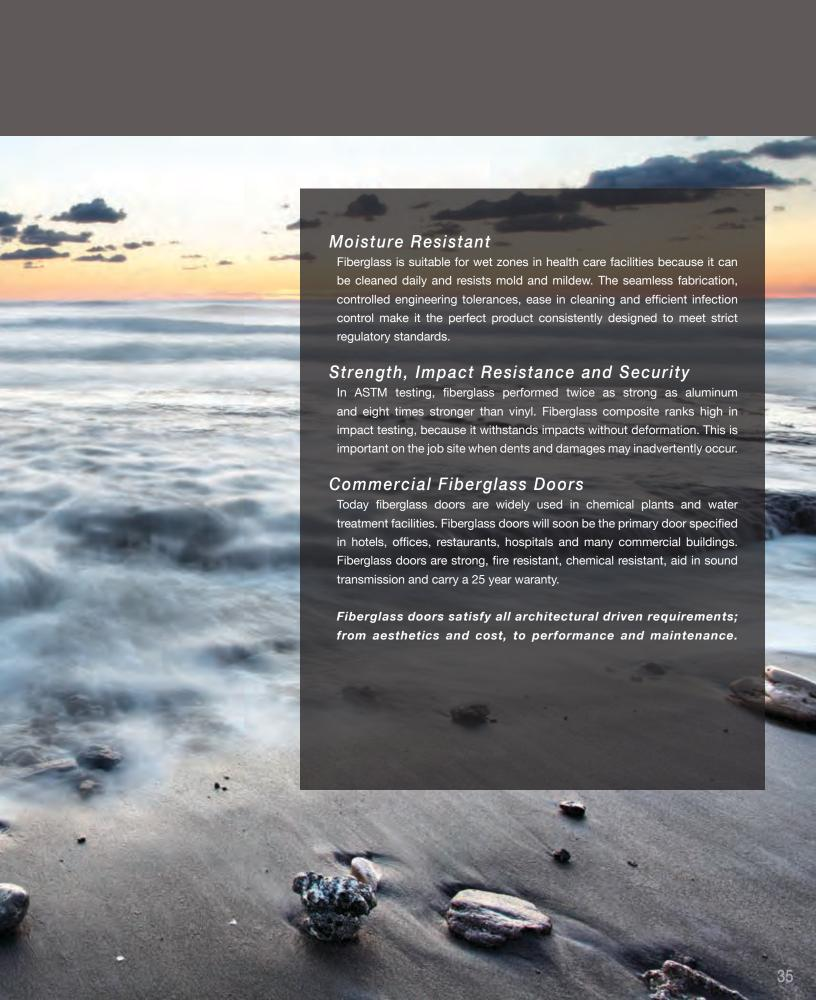
Madero has searched the globe to find the best in finger-jointed wood door components. A paint grade product, it is manufactured by trimming defects from common grade lumber to make short lengths of clear lumber. These pieces are then glued into longer lengths and manufactured into jambs or brick-mould helping reduce the tendency of the pieces to twist or warp. Because of this manufacturing process, high performance is achieved with lower cost. All finger-jointed components should be primed and painted. Available with 20 minute Warnock Hersey fire rating.



90 MINUTE STEEL FRAME

Steel frames provide added security as they are strong and durable. They are offered with a variety of applications including welded, expandable, and drywall anchored. Steel frames are Warnock Hersey certified with a 90 minute fire rating. They come ready to accept paint and require little to no maintenance.





Smooth White Slabs

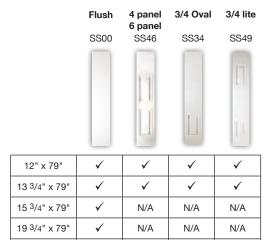
	Flush SG00	4 panel flush top SG46	6 panel SG62	3/4 oval SG34	4 panel 3/4 lite SG49	2 panel 3/4 lite SG25	2 panel 1/2 lite SG28	6 panel 1/4 lite SG66	3 panel* SG38
		IIII			TI				
		ПЦ		há					
35 ³ /4" x 79"	✓	✓	✓	✓	✓	✓	✓	✓	N/A
33 ³ /4" x 79"	✓	✓	✓	✓	✓	✓	✓	N/A	N/A
31 ³ /4" x 79"	✓	✓	✓	✓	✓	✓	✓	N/A	N/A
29 ³ /4" x 79"	✓	N/A	✓	N/A	N/A	N/A	N/A	N/A	N/A
27 ³ /4" x 79"	✓	N/A	N/A	N/A	N/A	N/A	N/A	N/A	N/A
41 ³ /4" x 79"	✓	N/A	N/A	N/A	N/A	N/A	N/A	N/A	N/A
35 ³ /4" x 83"	✓	N/A	N/A	N/A	N/A	N/A	N/A	N/A	✓
33 ³ /4" x 83"	✓	N/A	N/A	N/A	N/A	N/A	N/A	N/A	✓
31 ³ /4" x 83"	✓	N/A	N/A	N/A	N/A	N/A	N/A	N/A	✓

Designer Arch
Smooth & Textured Fiberglass Doors

Textured Woodgrain Slabs

	Flush WG00	4 panel flush top WG46	6 panel WG68	3/4 oval WG34	4 panel 3/4 lite WG49	2 panel 3/4 lite WG25	6 panel 1/4 lite WG66	2 panel WG21	9 panel WG91
									TITTLE TO THE TOTAL THE TOTAL TO THE TOTAL TOTAL TO THE T
35 ³ /4" x 79"	✓	✓	✓	✓	✓	✓	✓	✓	✓
33 ³ /4" x 79"	✓	✓	✓	✓	✓	✓	N/A	✓	✓
31 ³ /4" x 79"	✓	✓	✓	✓	✓	✓	N/A	✓	✓
29 ³ /4" x 79"	✓	N/A	✓	N/A	N/A	N/A	N/A	N/A	N/A
27 ³ /4" x 79"	✓	N/A	N/A	N/A	N/A	N/A	N/A	N/A	N/A
41 ³ /4" x 79"	✓	N/A	N/A	N/A	N/A	N/A	N/A	N/A	N/A

Sidelites Matching slabs are listed



N/A

N/A

N/A

Sidelites Matching slabs are listed

	Flush	4 panel 6 panel	3/4 Oval	3/4 lite
	WS00	WS68	WS34	WS49
				11
			[1]	1.6
12" x 79"	✓	✓	✓	✓
13 ³ /4" x 79"	✓	✓	✓	✓
15 ³ /4" x 79"	✓	N/A	N/A	N/A

13 ³/4" x 83"

^{* 83&}quot; high doors have a 3" trimmable bottom rail.

The flush glazed design features door panels that are flush – not raised – to provide a $modern, clean \ look. \ These \ fiberglass \ doors \ are \ available \ with \ dual \ or \ tripane \ insulated$ tempered glass. Low E coatings are available for added efficiencies. Designer Arch fiberglass Open & Beaded doors will accept standard decorative inserts.

One lite

2 panel





Designer Smooth White

6 panel

1/2 lite

Designer Oak

1/2 lite

6 panel

2 panel

ulated Glass	
35 3/4" x 79"	✓
33 3/4" x 79"	N/A
31 3/4" x 79"	N/A
29 ³ / ₄ " x 79"	N/A

3 lite

Narrow lite

One lite

	29 ³ /4" x	79" ✓	N/A	N/A	N/A	N/A	N/A	✓	N/A	N/A	N/A
Full lite		Door size	Door size 2/6 (29 ³ / ₄ " x 79") SG1226, WG1226		2/8 (31 ³ / ₄ " x 79") SG1228, WG1228		2/10 (33 ³ / ₄ " × 79") SG12210, WG12210		3/0 (35 ³ / ₄ " x 79") SG1230, WG1230		
Smooth White and		Large spec (Custom)	21 ⁵ /16" x 67"		23 ⁵ /16" x 67"		25 ⁵ /16" x 67"		27 ⁵ /16" x 67"		
Oak Textured		Standard spec	20" x 64"		20" x 64" 20" x 64"		20" x 64" 22" x 64"		20" x 64" 22" x 64"		
3 lite		Door size	,	³ /4" x 79") 1328	2/10 (33 SG 13	,	,	, ,			
Smooth White only		Standard spec	22" :	x 15"	22" x	: 15"	25" x 1	3/4" x 79") 3/0 (35 3/4" x 79") SG1230, WG 3" x 67" 27 5/16" x x 64" 20" x 6 x 64" 22" x 6 3/4" x 79") 1330 15.25"	Flush Glazed	d Dotail	
									_	Flush Glaze	u Detail
3/4 lite		Door size		³ /4" × 79") WG2428	2/10 (33 SG24210,	,	,	, ,			Ш
Smooth White and Oak Textured		Standard spec	22"	x 48"	22" >	(48"	22" x	: 48"			
						,			- 1		W.

Narrow lite Smooth White only

Door size	2/8 (31 ³ / ₄ " x 79") SG1128	2/10 (33 ³ / ₄ " x 79") SG11210	3/0 (35 ³ / ₄ " x 79") SG1130
Standard spec	8" x 64"	8" x 64"	8" x 64"

Door size	2/8 (31 ³ / ₄ " x 79") SG2328, WG2328	2/10 (33 ³ / ₄ " x 79") SG23210, WG23210	3/0 (35 ³ / ₄ " x 79") SG2330, WG2330
Standard spec	22" x 36"	22" x 36"	22" x 36"

13 ³/4" x 79"



Sidelites

Matching slabs are listed

Half lite Smooth White and Oak Textured

Door size	3/0 (35 ³ / ₄ " x 79") SG6530, WG6530
Custom Spec	25.85" x 15.7"

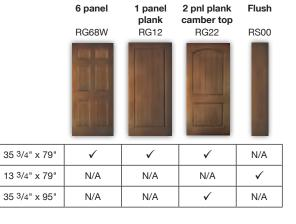
Large Glass SS12L	Standard Glass SS12	1/2 lite SS23	3/4 lite SS24	Large Glass WS12L	Standard Glass WS12	1/2 lite WS23	3/4 lite WS24
I	1			I		2	
✓	✓	✓	✓	✓	✓	✓	✓





Rustic MAHOGANY

20 Minute FIRE-RATED





Modern TEAK



^{*} Sizes mentioned are part of our stocking program.
Other sizing & SKU's are available through special order.

Smooth White Slabs



35 ³ /4" x 95"	√	✓	✓	✓	✓	N/A	N/A
33 ³ /4" x 95"	✓	N/A	N/A	✓	N/A	N/A	N/A
31 ³ /4" x 95"	✓	✓	N/A	✓	N/A	N/A	N/A
29 ³ /4" x 95"	✓	N/A	N/A	✓	N/A	N/A	N/A
13 ³ /4" x 95"	N/A	N/A	N/A	N/A	N/A	✓	✓
41 ³ /4" x 95"	✓	N/A	N/A	N/A	N/A	N/A	N/A

Textured Woodgrain Slabs



35 ³ /4" x 95"	✓	✓	✓	✓	N/A	N/A
33 ³ /4" x 95"	✓	N/A	✓	N/A	N/A	N/A
31 ³ /4" x 95"	✓	✓	✓	N/A	N/A	N/A
29 ³ /4" x 95"	✓	N/A	✓	N/A	N/A	N/A
13 ³ /4" x 95"	N/A	N/A	N/A	N/A	✓	✓
41 ³ /4" x 95"	✓	N/A	N/A	N/A	N/A	N/A

1 3/8" Slabs

✓

30" x 80"



N/A

✓

N/A

8' FIBERGLASS

stain kit





Special Walnut

Vintage Burgandy





Dark Walnut

Red Mahogany





Provincial


Early American

Madero's Stain Kit, manufactured by Old Masters®, is perfectly suited to give your fiberglass door a beautiful finish.

The stain comes in six color options, and can be used on frames and sidelites as well as your door for a professional look. Comes complete with detailed instructions and clean-up materials



^{*} Sizes mentioned are part of our stocking program. Other sizing & SKU's are available through special order.



NANYA AROUND THE WORLD

A truly global company, Nan Ya Fiberglass Doors can be found on every continent. From Vancouver to Vietnam, Toronto to Taiwan. Nan Ya is bringing the east and west together bearing in mind the core values of their business: Innovation, Substance, Harmony.











FOR THE CANADIAN CLIMATE





D E S I G N E D
I N
T A I P E I



CALGARY VANCOUVER SASKATOON WINNIPEG TORONTO Richersons Distribution Madero Distribution Madero Distribution Madero Distribution Richersons Distribution www.richersonsdoors.com www.madero.ca www.madero.ca www.madero.ca www.richersonsdoors.com T (604) 882-1080 T 1.866.664.7664 T 1.800.667.6977 T 1.855.706.0200 T (905) 889-0316 F (604) 882-1086 F 1.403.204.7665 F 1.306.934.7644 F 1.204.594.0201 F (905) 889-4997

